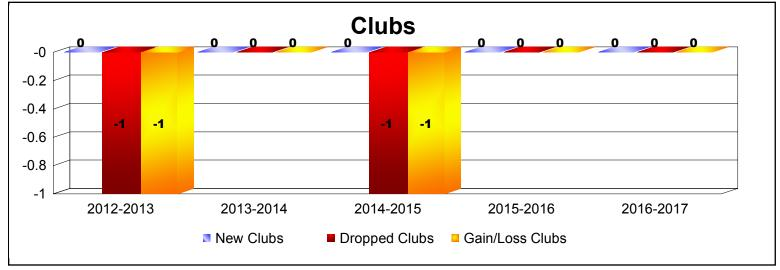
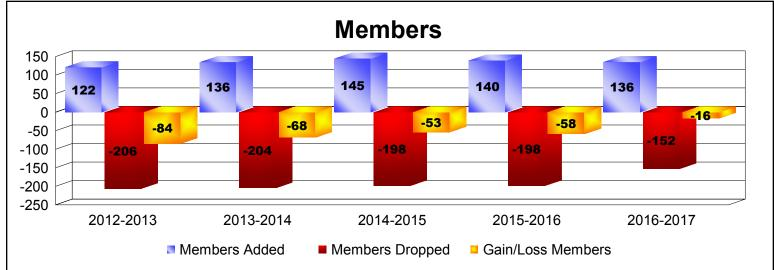
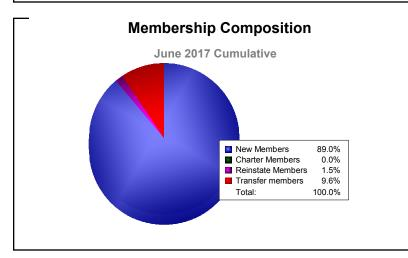
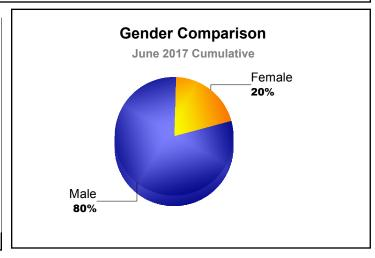
District 108IA3 As of June 2017 Cumulative

Year	New Clubs	Dropped Clubs	Gain/ Loss Clubs	New Members	Charter Members	Reinstate Members	Transfer Members	Total Member Added	Total Members Dropped	Gain/ Loss Members
2012-2013	0	-1	-1	106	0	8	8	122	-206	-84
2013-2014	0	0	0	117	0	3	16	136	-204	-68
2014-2015	0	-1	-1	110	10	9	16	145	-198	-53
2015-2016	0	0	0	122	0	7	11	140	-198	-58
2016-2017	0	0	0	121	0	2	13	136	-152	-16
Average	0	0	0	115	2	6	13	136	-192	-56









MBR0065 Page 1 of 1 7/21/2017 12:49:33PM